


# MCTRL4K LED Display Controller



Specifications

## **Change History**

Document Version	Release Date	Description	
V1.2.0	2022-04-01	<ul> <li>Added the function of switching from RGB limited to RGB full.</li> <li>Added the phase offset function.</li> </ul>	
V1.1.1	2020-07-18	Optimized the content and style of the document.	
V1.1.0	2019-09-04	<ul> <li>Added the 3D function.</li> <li>Added the low latency function.</li> <li>Added the function of individual gamma adjustment for RGB.</li> <li>Added HLG mode.</li> <li>Added the function of input source bit depth settings on the control computer.</li> <li>Added the function of importing custom EDID.</li> <li>Added support for the 25Hz frame rate.</li> <li>Optimized HDR10 performance by adding low grayscale mode adjustment.</li> </ul>	
V1.0.0	2019-09-26	First release	

## Introduction

The MCTRL4K is an LED display controller with an ultra-large loading capacity developed by NovaStar. A single unit features a loading capacity of up to 4096×2160@60Hz. It supports any custom resolutions with a width or height up to 7680 pixels, meeting the on-site configuration requirements of ultra-long or ultra-wide LED displays.

The MCTRL4K comes with many industry-leading technologies such as HDR, individual gamma adjustment for RGB, low latency, 3D, and pixel level brightness and chroma calibration. These technologies improve the display brightness, grayscale and color performance, presenting more uniform, detailed and vivid images.

The MCTRL4K is stable, reliable and powerful, dedicated to providing users with an ultimate visual experience. It can be mainly used in the rental and fixed installation applications, such as concerts, live events, security monitoring, Olympic Games, various sports centers, and much more.

# Certifications

FCC, CE, UL&CUL, EAC, CB, IC, KC, RCM

If the product does not have the relevant certifications required by the countries or regions where it is to be sold, please contact NovaStar to confirm or address the problem. Otherwise, the customer shall be responsible for the legal risks caused or NovaStar has the right to claim compensation.

## **Features**

- A variety of input connectors
  - 1x DP 1.2
  - 1x HDMI 2.0
  - 2x DL-DVI
- 16 Neutrik Gigabit Ethernet ports and 4 optical ports

For DP/HDMI input, the maximum loading capacity is 8,800,000 pixels.

For DVI input, the maximum loading capacity is 8,300,000 pixels.

The maximum output height or width of a single MCTRL4K is 7680 pixels.

- High bit-depth inputs: 8bit/10bit/12bit
- HDR function

HDR10 and HLG are supported.

The MCTRL4K can work with the receiving cards that support HDR to greatly enhance the image quality of the display, presenting more vivid and detailed images.

3D

The MCTRL4K can work with the 3D emitter EMT200 and 3D glasses, allowing you to experience 3D display effects.

Individual gamma adjustment for RGB

For 10-bit or 12-bit inputs, this function can individually adjust the red gamma, green gamma and blue gamma to effectively control image non-uniformity in low grayscale conditions and white balance offset, allowing for a more realistic image.

RGB limited to RGB full

This function automatically converts the color range of the input source from RGB limited to RGB full so as to display natural black in low grayscale conditions.

Low latency

When low latency and input source sync are enabled, and cabinets are connected vertically, the delay between the input source and receiving card can be reduced to one frame.

Inputs with decimal frame rates

Adaptive to 23.98/29.97/47.95/59.94/71.93/119.88 Hz

Pixel level brightness and chroma calibration

The MCTRL4K can work with NovaStar's highprecision calibration system to calibrate the brightness and chroma of each pixel, effectively removing brightness differences and chroma differences, enabling high brightness consistency and chroma consistency.

Ultra-high resolution input

Supports ultra-high resolution settings with NVIDIA graphics card.

- Screen configuration on web
- Cascading of up to 10 MCTRL4K units

Table 1-1 Limitations on functions

Function	Limitations	Mutually Exclusive Function
HDR	<ul> <li>Supports 10-bit HDMI input sources only.</li> <li>The loading capacity of each Ethernet port is reduced by half.</li> <li>Must work with the receiving cards that support HDR.</li> </ul>	N\A
3D	<ul> <li>When the input source is DVI, DVI1 loads the images for the left eye, and DVI2 loads the images for the right eye.</li> <li>When the advanced screen configuration is enabled, 3D function is not supported.</li> <li>The loading capacity of each Ethernet port is reduced by half.</li> </ul>	Low latency
Low latency	Supports HDMI and DP input sources only.     Each Ethernet port must load cabinets vertically.	3D, GENLOCK

# **Appearance**

## Front Panel



Table 1-2 Buttons and connectors

No.	Button/Connector	Description
1	Power button	Power on or off the device.

2	USB	Connect to a USB drive.	
3	LCD screen	Display the device status, menus, submenus and messages.	
4	Knob	Select menus, adjust parameters, and confirm operations.	
5	BACK	Go back to the previous menu or exit the current operation.	

# Rear Panel



Connector Type	Connector Name	Description		
Input	DP 1.2	1x DP 1.2		
		<ul> <li>Supported maximum resolution: 4096×2160@60Hz, supported minimum resolution: 640×480@24Hz</li> </ul>		
		Custom resolutions supported		
		Maximum width: 7680 pixels (7680×1080@60Hz)		
		Maximum height: 7680 pixels (1080×7680@60Hz)		
		HDCP 1.3 compliant		
		Supported standard resolutions:		
		1280×1024@(24/25/30/48/50/60/72/75/85/100/120)Hz		
		1366×768@(24/25/30/48/50/60/72/75/85/100/120)Hz		
		1440×900@(24/25/30/48/50/60/72/75/85/100/120)Hz		
		1600×1200@(24/25/30/48/50/60/72/75/85/100/120)Hz		
		1920×1080@(24/25/30/48/50/60/72/75/85/100/120)Hz		
		1920×1200@(24/25/30/48/50/60/72/75/85/100/120)Hz		
		1920×2160@(24/25/30/48/50/60/72/75/85/100/120)Hz		
		2560×1600@(24/25/30/48/50/60/72/75/85/100/120)Hz		
		3840×1080@(24/25/30/48/50/60/72/75/85/100/120)Hz		
		3840×2160@(24/25/30/48/50/60)Hz		
		No support for interlaced input sources		
	HDMI 2.0	1x HDMI 2.0		
		<ul> <li>Supported maximum resolution: 4096×2160@60Hz, supported minimum resolution: 800×600@30Hz</li> </ul>		
		Custom resolutions supported		
		Maximum width: 7680 pixels (7680×1080@60Hz)		
		Maximum height: 7680 pixels (1080×7680@60Hz)		
		HDCP 1.4 and HDCP 2.2 compliant		
		Supported standard resolutions:		
		1280×1024@(24/25/30/48/50/60/72/75/85/100/120)Hz		
		1440×900@(24/25/30/48/50/60/72/75/85/100/120)Hz		

www.novastar.tech

		1600×1200@(24/25/30/48/50/60/72/75/85/100/120)Hz
		1920×1080@(24/25/30/48/50/60/72/75/85/100/120)Hz
		1920×1200@(24/25/30/48/50/60/72/75/85/100/120)Hz
		1920×2160@(24/25/30/48/50/60/72/75/85/100/120)Hz
		2048×1536@(24/25/30/48/50/60/72/75/85/100/120)Hz
		2560×1600@(24/25/30/48/50/60/72/75/85/100/120)Hz
		3840×1080@(24/25/30/48/50/60/72/75/85/100/120)Hz
		3840×2160@(24/25/30/48/50/60)Hz
		No support for interlaced input sources
	DUAL DVI-D1	2x DL-DVI
	DUAL DVI-D2	<ul> <li>Each with a maximum resolution of 3840×1080@60Hz and minimum resolution of 800×600@30Hz</li> </ul>
		Custom resolutions supported
		Maximum width: 3840 pixels (3840×1080@60Hz)
		Maximum height: 3840 pixels (800×3840@60Hz)
		Supported standard resolutions:
		1280×1024@(24/25/30/48/50/60/72/75/85/100/120)Hz
		1366×768@(24/25/30/48/50/60/72/75/85/100/120)Hz
		1440×900@(24/25/30/48/50/60/72/75/85/100/120)Hz
		1600×1200@(24/25/30/48/50/60/72/75/85/100/120)Hz
		1920×1080@(24/25/30/48/50/60/72/75/85/100/120)Hz
		1920×1200@(24/25/30/48/50/60/72/75/85/100)Hz
		1920×2160@(24/25/30/48/50/60)Hz
		2560×1600@(24/25/30/48/50/60)Hz
		3840×1080@(24/25/30/48/50/60)Hz
		3840×2160@(24/25/30)Hz
		No support for interlaced input sources
Output	1~16	16x Neutrik (NE8FBH) Gigabit Ethernet ports
		Maximum capacity of a single port:
		For 8-bit input sources: 650,000 pixels
		For 10-bit/12-bit input sources: 320,000 pixels
		No support for audio output
		Support for redundancy between Ethernet ports
		4x 10G optical ports
		OPT1 transmits the data of Ethernet ports 1 to 8.
	OPT1~OPT4	OPT2 transmits the data of Ethernet ports 9 to 16.
		OPT3 is a duplicate channel of OPT1.
		OPT4 is a duplicate channel of OPT2.
Control	ETHERNET	Connect to the control computer.
		• IN: 1x USB 2.0 (Type-B)
		Input port for cascading MCTRL4K units, or connecting to a PC for
	USB IN-OUT	debugging
		OUT: 1x USB 2.0 (Type-A)     Output port for cascading MCTRL4K units
		Output port for cascading MOTTLAN drills

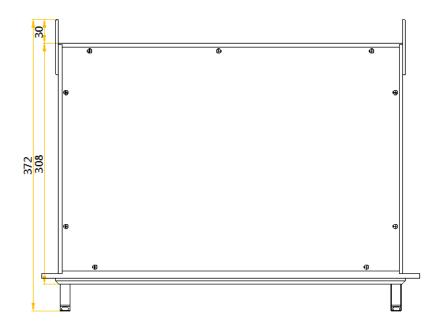
		Up to 10 units can be cascaded.	
	GENLOCK IN-	Sync signal connector	
	LOOP	Support for Bi-level, Tri-level, and Blackburst	
		IN: Genlock input connector	
		LOOP: Genlock loop output connector	
Power	AC 100 V~240 V-50/60 Hz		

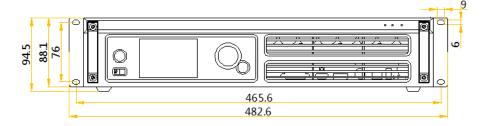
## Notes:

When the input source is HDMI or DP, the 144 Hz forced resolution input from the front end device can be parsed. In this situation, the loading capacity is reduced by half.

This product can only be placed horizontally. Do not mount vertically or upside-down.

# **Dimensions**





Tolerance: ±0.3 Unit: mm

# **Specifications**

Electrical Parameters	Input voltage	AC 100 V~240 V-50/60 Hz		
	Rated power consumption	30 W		
Operating	Temperature	-20°C to +60°C		
Environment	Humidity	10% RH to 90% RH, non-condensing		
Storage	Temperature	-20°C to +70°C		
Environment	Humidity	10% RH to 90% RH, non-condensing		
Physical	Dimensions	482.6 mm × 372.0 mm × 88.1 mm		
Specifications	Weight	4.6 kg		
	Carrying case	530 mm × 420 mm × 193 mm		
Packing Information	Accessory box	405 mm × 290 mm × 48 mm  Accessories:  1x power cord 1x Ethernet cable 1x USB cable 1x HDMI cable 1x DP cable		
	Packing box	550 mm × 440 mm × 210 mm		

# **Video Source Features**

Input Connector	Features			
	Bit Depth	Sampling Rate	Maximum Input Resolution	
HDMI 2.0	8 bit	RGB 4:4:4 YCbCr 4:4:4 YCbCr 4:2:2 YCbCr 4:2:0	4096×2160@60Hz (Setting via NVIDIA graphics card)	
	10 bit/12 bit	RGB 4:4:4 YCbCr 4:4:4	3840×1080@60Hz	
		YCbCr 4:2:2 YCbCr 4:2:0	4096×2160@60Hz (Setting via NVIDIA graphics card)	
DP 1.2	8 bit	RGB 4:4:4 YCbCr 4:4:4 YCbCr 4:2:2	4096×2160@60Hz (Setting via NVIDIA graphics card)	
	10 bit/12 bit	RGB 4:4:4	3840×1080@60Hz	

		YCbCr 4:4:4	
		YCbCr 4:2:2	4096×2160@60Hz (Setting via NVIDIA graphics card)
Dual-link DVI	8 bit	RGB 4:4:4	3840×1080@60Hz
		YCbCr 4:4:4	
		YCbCr 4:2:2	

## **Notes and Cautions**

## **Notes for Battery**

- The battery is not intended to be replaced.
- Disposal of a battery into fire or a hot oven, or mechanically crushing or cutting of a battery can result in an explosion.
- Leaving a battery in an extremely high temperature surrounding environment can result in an explosion or the leakage of flammable liquid or gas.
- A battery subjected to extremely low air pressure may result in an explosion or the leakage of flammable liquid or gas.

## **FCC Caution**

Any changes or modifications not expressly approved by the party responsible for compliance could void the user's authority to operate the equipment.

This device complies with part 15 of the FCC Rules. Operation is subject to the following two conditions: (1) This device may not cause harmful interference, and (2) this device must accept any interference received, including interference that may cause undesired operation.

Note: This equipment has been tested and found to comply with the limits for a Class A digital device, pursuant to part 15 of the FCC Rules. These limits are designed to provide reasonable protection against harmful interference when the equipment is operated in a commercial environment. This equipment generates, uses, and can radiate radio frequency energy and, if not installed and used in accordance with the instruction manual, may cause harmful interference to radio communications. Operation of this equipment in a residential area is likely to cause harmful interference in which case the user will be required to correct the interference at his own expense.

## **Others**

This is Class A product. In a domestic environment, this product may cause radio interference in which case the user may be required to take adequate measures.

This product can only be placed horizontally. Do not mount vertically or upside-down.

## Copyright © 2022 Xi'an NovaStar Tech Co., Ltd. All Rights Reserved.

No part of this document may be copied, reproduced, extracted or transmitted in any form or by any means without the prior written consent of Xi'an NovaStar Tech Co., Ltd.

## **Trademark**

NOVA 5TAR is a trademark of Xi'an NovaStar Tech Co., Ltd.

#### Statement

Thank you for choosing NovaStar's product. This document is intended to help you understand and use the product. For accuracy and reliability, NovaStar may make improvements and/or changes to this document at any time and without notice. If you experience any problems in use or have any suggestions, please contact us via the contact information given in this document. We will do our best to solve any issues, as well as evaluate and implement any suggestions.

Official website
www.novastar.tech
Technical support
support@novastar.tech